Minibook Templates

1] Fold the paper to 8

2] Unfold, then fold in half

3] Assume, in the diagrams below, that the fold is on the right.

4] The heavy line represents the cut.

Theatre or Stable

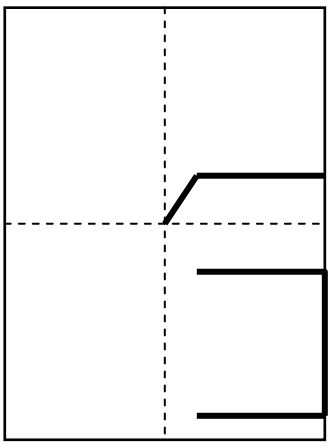

Pyramids

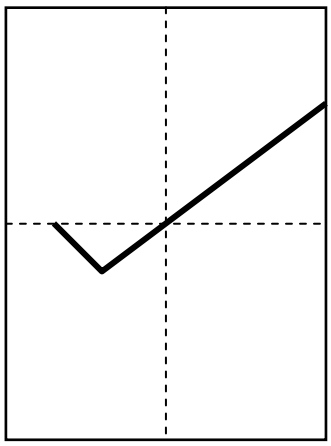

Hills & Dales

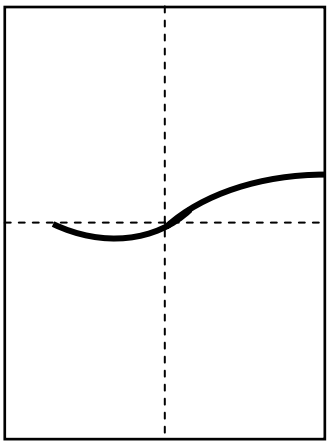

Symmetrical shape

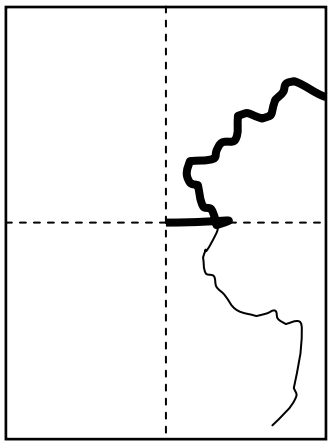

© Read On – Write Away! 2005